SET LAUFEN PRO LIBERTY

Washbasin 81195.0

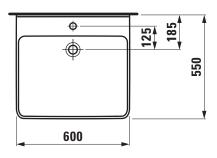


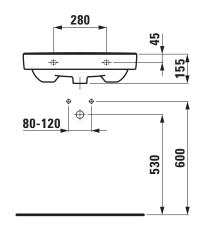
TECHNICAL DATA

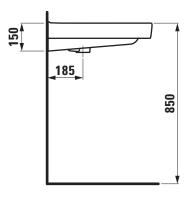
Order no.	81195.0
Certified to	EN 31, EN14688
Dimensions	600 x 550 mm
Inside dimensions	
of the basin	530 x 380 mm
Specification	Charge 104 – 1 centre tap hole, with overflow
Special specification	Charge 109 - without tap hole, with overflow
Weight	18,0 kg
Mounting acc. excl.	Mounting set M10 x 140 mm,
	order no. 89988.2
Colours	see colour table

SPECIFICATION TEXT	
Washbasin LAUFEN PRO LIBERTY, sanitary ceramic	
EN 31, EN14688	
dimensions 600 x 550 mm, symmetric	
1 centre tap hole, with overflow	
Special feature: overflow channel glazed	
Further options / accessories: without tap holes, bathtubs, furniture	
Order no. 81195.0	

TECHNICAL DRAWINGS / S 1 : 20







L众UFEN