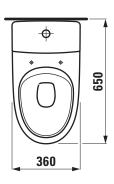
SET KOMPAS

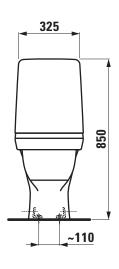
Floorstanding WC rimless combination with cistern and seat and cover with fixing holes for floor fixation 82515.2

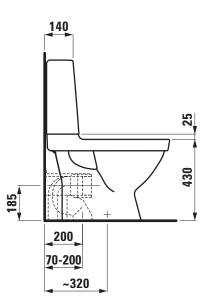


| TECHNICAL D | ATA | | |
|---------------------|--|---|--|
| Order no. | 82515.2 | Mounting acc. excl. | for VARIO-outlet 70 - 160 mm LAUFEN- |
| Certified to | EN 997 | | connection, order no. 89009.2 |
| Specification | Washdown for 4,5/3-I-flush, with shut-off valve, | | for VARIO-outlet 160 - 250 mm only LAUFEN- |
| | Charge 783 | | connection, order no. 89902.5 |
| | 2 fixing holes | Colours | see colour table |
| | with cistern flushing mechanism, | SPECIFICATION TEXT | |
| | water condensation insulation, | Floorstanding WC rimless washdown Laufen-KOMPAS, sanitary ceramic, with cistern Dual-Flush (4,5/3-I-flush), with seat and cover, Thermoplast, removable | |
| | Dual-Flush (4,5/3-I-flush), water inlet bottom | | |
| | right 1/2" brass | | |
| | with seat and cover, Thermoplast, removable | EN 997, 4,5/3-l-flush, dimensions 360 x 650 x 850 mm | |
| Outlet | horizontal | outlet horizontal, VARIO vertical 70 - 250 mm | |
| | VARIO, vertical 70 - 250 mm | back to wall, concealed fixation, 2 fixing holes | |
| Weight | 35,0 kg | Special feature: rimless, concealed surfaces directing water are fully | |
| Mounting acc. incl. | Fastening kit, order no. 89175.7 | glazed throughout, vacuum checked | |
| | | Further options: Surface refinement LCC | |
| | | Order no. 82515.2 | |

TECHNICAL DRAWINGS / S 1 : 20







L众UFEN