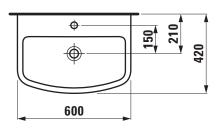
SET KOMPAS

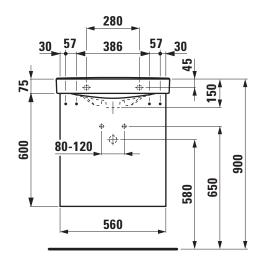
Pack washbasin with furniture 86315.8

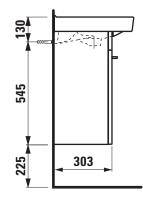


TECHNICAL DATA			
Order no.	86315.8 - washbasin with vanity unit	Mounting information	The walls installed on must meet the require-
Certified to	Washbasin – EN 31		ments of the furniture in terms of weight and
Dimensions (WxHxD)	600 x 675 x 420 mm		the supplied fastening elements. If this cannot
Inside dimensions			be guaranteed another method of installation
of the basin	500 x 270 mm		needs to be chosen
Specification	Washbasin:	Colours ceramic	000 – White
	Always to be fixed to the wall.	Colours furniture	220 – White matt
	Charge 104 – 1 centre tap hole	SPECIFICATION TEXT	
	Furniture:	Pack washbasin with furniture KOMPAS	
	Body/Front – melamine P3 chipboard, acrylic	Washbasin: sanitary ceramic, EN 31,	
	lacquer UV hardened with ABS edges	dimensions (WxD) 600 x 420 mm, symmetric, 1 centre tap hole	
	with chrome handles	Special feature: overflow channel glazed	
	2 doors (soft-close mechanism)	Vanity unit: Body/Front – melamine P3 chipboard, acrylic lacquer	
	1 internal shelf, white (adjustable)	UV hardened, ABS edges, with chrome handles, 2 doors (soft-close	
Weight	26,2 kg	mechanism), dimensions (WxHxD) 560 x 608 x 303 mm	
Mounting acc. incl.	Installation set for furniture, order no. 49388.1	Further options / accessories: furniture Order no. 86315.8 – washbasin with vanity unit	

TECHNICAL DRAWINGS / S 1 : 20







L众UFEN